

MADE TO MOVE YOU











SHARE THE ROAD. KEEP LUXURY ALL TO YOURSELF.

Always one of our most popular models, the Allegro RED now offers even more to love. Meticulously reimagined for 2018, the coach features a multitude of deluxe upgrades, from a sleek redesigned exterior to elegant upscale interiors. All of these luxurious touches, coupled with the RED's fuel-efficient, power-packed rear engine diesel, will ensure every journey is an enjoyable one.

FEATURES & OPTIONS

Freightliner® Rear Engine Diesel Chassis

Ultra Leather Furniture

European-styled Driver's Center

Ceramic Tile Floor Design

Handcrafted Hardwood Cabinetry

Spyder® Controls Multiplex System

Two Low Profile Roof ACs

Form-fitted Seamless Roof Cap

8.0 kw Onan® Diesel Generator

Exterior Flat Panel TV

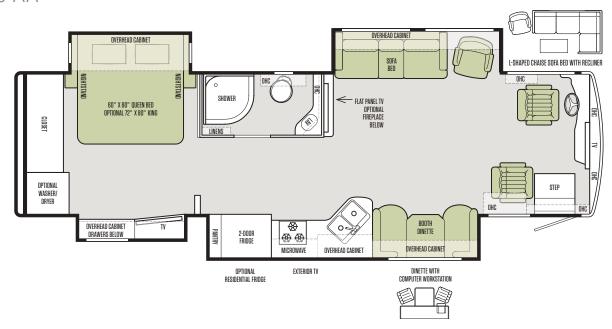
10,000-lb Trailer Hitch Capacity

Mud Flap with Diffuser



Thoughtful in every detail and in every dimension.

33 AA





Note: If optional furniture combinations are selected, window locations may vary from diagram shown.

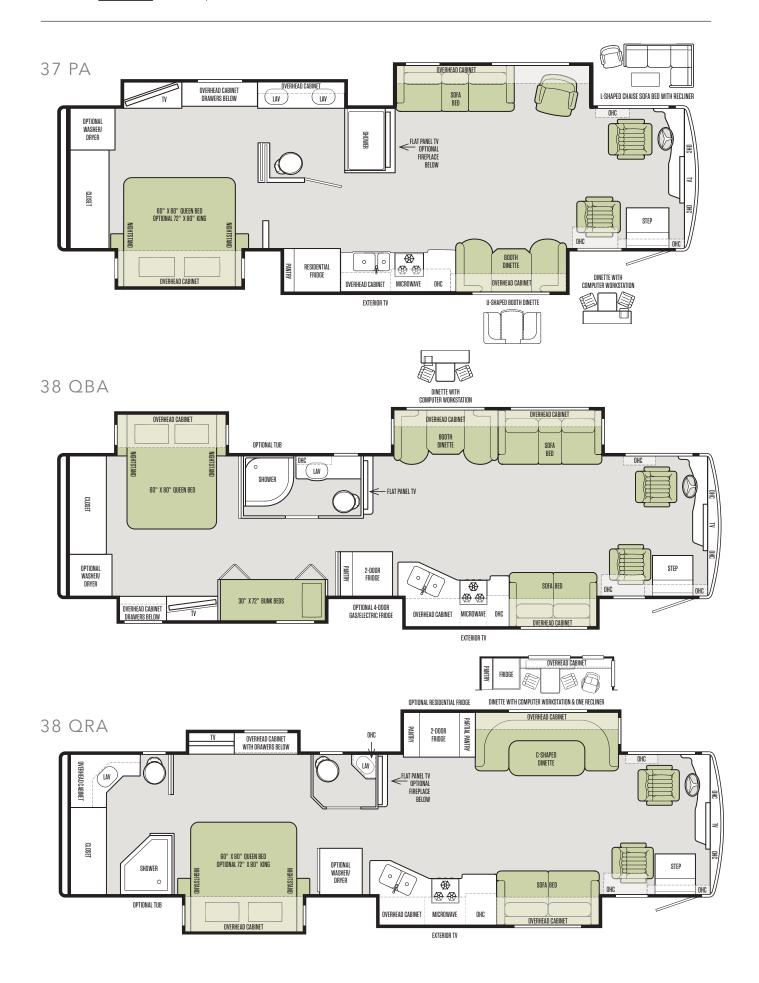
FLOOR PLANS



The design of every Tiffin floor plan must meet four essential criteria:

Maximum space. Optimal organization. Relaxation plus. Elegant atmosphere.

MORE plans offer your family the most comfortable layout for life on the road.



INTERIOR DÉCOR

Now it's time to personalize your coach.

1

Start with our handcrafted hardwood cabinetry available in your choice of luxury finishes:

Amber Glazed, English Chestnut or Mocha.

CABINETS



AMBER GLAZED



ENGLISH CHESTNUT



МОСНА

FLOORING



STANDARD TILE



OPTIONAL TILE



CARPET

2

Then, add texture with your choice of designer fabric suites: Crème Fraiche, Koa Wood or Sedona. All fabrics are treated for stain resistance.

CRÈME FRAICHE





PILLOWS



VALANCE

KITCHEN



BACKSPLASH



STANDARD

SOFA & COCKPIT SEAT OPTIONS

BROWN SUGAR - S BAILEY - O





MOLASSES - O

BEDROOM



INTERIOR DÉCOR

Make your experience on the road all your own. Express yourself by choosing the interior appointments such as cabinet finishes, flooring and fabric textures for every part of your motorhome. In the 2018 RED, you'll be able to go in style no matter where you go.

KOA WOOD

LIVING AREA & KITCHEN






PILLOWS

VALANCE

KITCHEN

COUNTERTOP






 ${\tt BACKSPLASH}$

STANDARD









MOLASSES - S

BAILEY - O

BROWN SUGAR - O


BEDROOM



SEDONA

LIVING AREA & KITCHEN





PILLOWS

VALANCE

COUNTERTOP

KITCHEN





BACKSPLASH

STANDARD

SOFA & COCKPIT SEAT OPTIONS







MOLASSES - S

BAILEY - O

BROWN SUGAR - O

BEDROOM



PREMIUM PAINT SYSTEM

Our eight-step full-body paint system features premium grade paints sealed with four layers of superclear coat with ultraviolet protection. An additional layer of scratch-resistant plastic coating protects the front of the coach, stairwell, and entry door lock.





CKINISON









MAROON CORAL

WHITE MAHOGANY

2018 RED SPECIFICATIONS



AUTOMOTIVE

- Standard on All Models:
 Raised Rail Chassis Frame
 - Air Ride Suspension

- Full Air Brakes
- Exhaust Brake

• Four Aluminum Wheels

CHASSIS

| Freightliner® Rear E | ngine Diesel Chassis: | 33 AA | 37 BA | 37 PA | 38 QBA | 38 QRA |
|----------------------|---|-------------|-------------|-------------|-------------|-------------|
| | Cummins ISB 6.7-liter Electronic Diesel, | | | | | |
| | Turbocharged, Aftercooled Engine | S | S | S | S | S |
| | Allison 3000 MH 6-speed Automatic Transmission with Lock-up | S | S | S | S | S |
| | Peak HP 360 HP @ 2,600 RPM | S | S | S | S | S |
| | Peak Torque (lb – Ft. Max Net) 800 @ 1,800 RPM | S | S | S | S | S |
| | GAWR – Front | 12,000 lb |
| | GAWR – Rear | 20,000 lb |
| | GVWR | 32,000 lb |
| | GCWR | 42,000 lb |
| | Wheel Base | 198" | 234" | 252" | 252" | 252" |
| | Tire Size | 275/80R22.5 | 275/80R22.5 | 275/80R22.5 | 275/80R22.5 | 275/80R22.5 |
| | Fuel Tank (Gallons) – Dual Fuel Fill | 100 | 100 | 100 | 100 | 100 |
| | DEF Tank* (Gallons) | 13 | 13 | 13 | 13 | 13 |
| | Alternator Amps | 160 | 160 | 160 | 160 | 160 |

^{*}Diesel Exhaust Fluid (DEF) is the active component used in Selective Catalytic Reduction (SCR) engines to reduce nitrogen oxide emissions by 90% to meet EPA standards.

WEIGHTS & MEASURES

Overall:

| | 33 AA | 37 BA | 37 PA | 38 QBA | 38 QRA |
|--|-----------|-----------|-----------|-----------|-----------|
| Overall Length (Approximate*) | 35' 2" | 39' 2" | 39' 2" | 39' 8" | 39' 8" |
| Overall Height with Roof Air (Maximum) | 12' 10" | 12' 10" | 12' 10" | 12' 10" | 12' 10" |
| Interior Height | 84" | 84" | 84" | 84" | 84" |
| Overall Width | 101" | 101" | 101" | 101" | 101" |
| Interior Width | 96" | 96" | 96" | 96" | 96" |
| Fresh Water (Gallons) | 90 | 90 | 90 | 90 | 90 |
| Black Water (Gallons) | 50 | 50 | 50 | 50 | 50 |
| Grey Water (Gallons) | 70 | 70 | 70 | 70 | 70 |
| LPG Tank (Gallons; can only be filled to 80% capacity) | 24 | 24 | 24 | 24 | 24 |
| Basement Storage (Cubic Feet – Approximate) | 83.75 | 119 | 119 | 160 | 160 |
| Minimum Garage Height | 13' | 13' | 13' | 13' | 13' |
| Trailer Hitch Capacity** | 10,000 lb |

^{*}The approximated coach lengths do not include side-view mirrors & rear ladders.

GENERAL EXTERIOR

Standard on All Models:

- Fiberglass Front & Rear Caps
- Tinted One-piece Windshield
- 8.0 kw Onan® Diesel Generator
- Horizontal Mounted Wipers
- Heated Power Mirrors
- Exterior Patio Light
- Power Patio Awning
- Automatic Entry Door Awning
- Awning(s) over Slide-outs
- Extraordinaire™ AC System
- Two Low Profile Roof ACs with Heat Pumps (15,000 BTUs)

- Double Electric Step
- 1/4" Thick Single Pane Windows
- Convenient Access Doors with Gas Shocks
- Single Handle Lockable Storage Door Latches
- Heated Holding Tank Compartment
- Four 6 V Auxiliary Batteries
- Digital Flat Panel TV Antenna
- Cable Flat Panel TV Ready
- 50 Amp Service
- Black Holding Tank Flush System
- Exterior Rinse Hose/Shower
- Gravity Water Fill • Color Back-up Monitor

- 110 V Exterior Receptacle
- Undercoating
- Roof Ladder
- External Tripod Satellite Hook-up
- Exterior Storage Compartment Lights
- Chrome Mirror Heads with Integrated Turn Signal Cameras
- Full-body Paint
- Hydraulic Automatic Leveling Jacks
- Front Cap Protective Film
- Exterior Flat Panel TV
- Air Horns
- Mud Flap with Diffuser

Available Options:

| | 33 AA | 37 BA | 37 PA | 38 QBA | 38 QRA |
|-------------------------------|-------|-------|-------|--------|--------|
| In-Motion Satellite Dish* | 0 | 0 | 0 | 0 | 0 |
| Prep for Winegard® TRAV'LER** | 0 | 0 | 0 | 0 | 0 |
| Exterior Slide-out Tray*** | 0 | 0 | 0 | 0 | 0 |
| Prep for Solar Panel | 0 | 0 | 0 | 0 | 0 |
| CB Antenna | 0 | 0 | 0 | 0 | 0 |
| Winegard ConnecTTM | 0 | 0 | 0 | 0 | 0 |

 $^{{}^*\!\!}High-definition\ programming\ is\ not\ available\ on\ a\ dome\ satellite\ antenna\ unless\ you\ subscribe\ to\ DISH\ Network^@.$

^{**}Tow ratings & ability are subject to gross combined weight ratings on the tow vehicle.

^{**}In-Motion Satellite & Prep for Winegard TRAV'LER cannot be optioned together on the 33 AA or the 38 QRA.

^{***}Exterior Slide-out Tray & Central Vacuum Cleaner cannot be optioned together on the 33 AA.

2018 RED SPECIFICATIONS



GENERAL INTERIOR

Standard on All Models:

- High Gloss Raised Panel Hardwood Cabinet Doors
- Solid Wood Cabinet Fascias
- Soft Touch Vinyl Ceiling
- Flat Panel TV in Entertainment Center
- Ceramic Tile Flooring in Living Room & Bath Area
- Prospective Tile Floor
- Treated Carpet & Fabrics
- Ball Bearing Drawer Slides

- Chainless Solar & Privacy Shades
- Power Roof Vents
- Spyder Controls Multiplex System
- Tank Level Monitor System
- Smoke Detector
- 10-gallon DSI Gas/Electric Water Heater
- Power Step Well Cover

- 2000 Watt Sine Wave Inverter
- Carbon Monoxide Detector
- LED Lighting
- Extraordinaire™ AC System
- LPG Leak Detector
- Home Theater Surround Sound System (Includes DVD Player)

Available Options:

Cabinets:

Fabric Suites:

Floor Tiles: Leathers:

| | 33 AA | 37 BA | 37 PA | 38 QBA | 38 QRA |
|--|-------|-------|-------|--------|--------|
| Stacked Washer/Dryer | 0 | 0 | 0 | 0 | 0 |
| Central Vacuum Cleaner* | 0 | 0 | 0 | 0 | 0 |
| Amber Glazed Solid Cabinet Doors & Drawer Fronts | 0 | 0 | 0 | 0 | 0 |
| English Chestnut Solid Cabinet Doors & Drawer Fronts | 0 | 0 | 0 | 0 | 0 |
| Mocha Solid Cabinet Doors & Drawer Fronts | 0 | 0 | 0 | 0 | 0 |
| Crème Fraiche | 0 | 0 | 0 | 0 | 0 |
| Koa Wood | 0 | 0 | 0 | 0 | 0 |
| Sedona | 0 | 0 | 0 | 0 | 0 |
| Pietre Del Norde Alaska Tile | 0 | 0 | 0 | 0 | 0 |
| Toscana Bailey Ultra Leather | 0 | 0 | 0 | 0 | 0 |
| Toscana Brown Sugar Ultra Leather | 0 | 0 | 0 | 0 | 0 |
| Toscana Molasses Ultra Leather | 0 | 0 | 0 | 0 | 0 |

^{*}Exterior Slide-out Tray & Central Vacuum Cleaner cannot be optioned together on the 33 AA.

COCKPIT

Standard on All Models:

- Tilt & Telescoping Steering Wheel
- Wood Drawers in Dash
- Lighted Instrument Panel
- CD Player & AM/FM Stereo
- Overhead Flat Panel TV
- Manual Solar & Privacy Shades on Side Windows
- Power Solar & Privacy Windshield Shades
- Satellite-ready Radio (Subscription Required)
- 12 V Dash Receptacle
- 12 V Disconnect SwitchUSB Dash Receptacle
- Fire Extinguisher

- Adjustable Seatbelt Brackets
- Power Ultra Leather Driver
 & Passenger Seats
- Power Passenger Seat Footrest

Available Options:

| | 33 AA | 37 BA | 37 PA | 38 QBA | 38 QRA |
|---------------------------|-------|-------|-------|--------|--------|
| In-dash Navigation System | 0 | 0 | 0 | 0 | 0 |

LIVING AREA/DINETTE

Available Options:

| | 33 AA | 37 BA | 37 PA | 38 QBA | 38 QRA |
|---|-------|-------|-------|--------|--------|
| Ultra Leather Booth Dinette on Passenger Side | S | NA | S | NA | NA |
| Ultra Leather Booth Dinette on Driver Side | NA | NA | NA | S | NA |
| Ultra Leather Booth Dinette/Sleeper on Driver Side | NA | S | NA | NA | NA |
| Ultra Leather Hide-A-Bed Sofa & One Recliner on Driver Side | S | NA | S | NA | NA |
| Ultra Leather Hide-A-Bed Sofa on Driver Side | NA | NA | NA | S | NA |
| Ultra Leather Hide-A-Bed Sofa on Passenger Side | NA | NA | NA | NA | S |
| Ultra Leather DE Sofa/Sleeper on Driver Side | NA | NA | NA | 0 | NA |
| Ultra Leather DE Sofa/Sleeper on Passenger Side | NA | NA | NA | S | NA |
| Ultra Leather DE Sofa/Sleeper & Lift TV on Passenger Side | NA | S | NA | NA | NA |
| Ultra Leather C-shaped Dinette on Driver Side | NA | NA | NA | NA | S |
| Ultra Leather L-shaped Sofa & One Recliner on Driver Side | 0 | NA | 0 | NA | NA |
| Ultra Leather Air Coil Sofa on Driver Side | NA | S | NA | NA | NA |
| Ultra Leather U-shaped Dinette on Passenger Side | NA | NA | 0 | NA | NA |
| Ultra Leather U-shaped Dinette (Non-sleeper) on Driver Side | NA | 0 | NA | NA | NA |
| Ultra Leather Recliner & Lift TV on Passenger Side | NA | 0 | NA | NA | NA |
| Dinette with Computer Workstation on Passenger Side | 0 | NA | 0 | NA | NA |
| Dinette with Computer Workstation on Driver Side | NA | 0 | NA | 0 | NA |
| Dinette with Computer Workstation & One Recliner on Driver Side | NA | NA | NA | NA | 0 |
| Fireplace Below Flat Panel TV in Entertainment Center | 0 | NA | 0 | NA | 0 |
| Fireplace with Ultra Leather Recliner with Lift TV or Angled Cabinet on Passenger Side | NA | 0 | NA | NA | NA |

2018 RED SPECIFICATIONS



KITCHEN

| Standard on All Models: | Double Bowl Kitchen Sink with Single Lever Satin Nickel Faucet Solid Surface Galley Countertop | Solid Surface I3-burner Cook | Backsplashes ktop with Convection | Solid Surface Cooktop Cover | | |
|-------------------------|---|---|--------------------------------------|-----------------------------|--------|--------|
| Available Options: | | 33 AA | 37 BA | 37 PA | 38 QBA | 38 QRA |
| | Oven with Convection Microwave | 0 | 0 | 0 | 0 | 0 |
| | Residential Refrigerator | 0 | S | S | NA | 0 |
| | 2-door Refrigerator with Pantry & Panels | S | NA | NA | S | S |
| | 4-door Gas/Electric Refrigerator with Icemaker | NA | NA | NA | 0 | NA |

BATH

| Standard on All Models: | Medicine Cabinet Skylight & LED Light in Shower | Molded Fiber Solid Surface | rglass One-piece Sh Vanity Top | • Roof Vent Far | • Roof Vent Fan | |
|-------------------------|---|--------------------------------|-----------------------------------|-----------------|-----------------|--------|
| Available Options: | | 33 AA | 37 BA | 37 PA | 38 QBA | 38 QRA |
| | Tub (in Place of Shower) | NA | NA | NA | 0 | 0 |

| 3 | | | Memory Foam Queen Mattress (60" x 80" Solar/Privacy Shades | | |
|---|--|---|---|---|--|
| | 33 AA | 37 BA | 37 PA | 38 QBA | 38 QRA |
| Memory Foam King Bed Mattress (72" x 80") | 0 | 0 | 0 | NA | 0 |
| Bunk Beds (30" x 72") with Bunk Ladder/Convertible Wardrobe | NA | NA | NA | S | NA |
| Bedroom Ceiling Fan | 0 | 0 | 0 | 0 | 0 |
| | Bed Comforter with Throw Pillows Memory Foam King Bed Mattress (72" x 80") Bunk Beds (30" x 72") with Bunk Ladder/Convertible Wardrobe | Bed Comforter with Throw Pillows Carpeted Flow 33 AA Memory Foam King Bed Mattress (72" x 80") Bunk Beds (30" x 72") with Bunk Ladder/Convertible Wardrobe NA | Bed Comforter with Throw Pillows Carpeted Flooring 33 AA 37 BA Memory Foam King Bed Mattress (72" x 80") O O Bunk Beds (30" x 72") with Bunk Ladder/Convertible Wardrobe NA NA | Bed Comforter with Throw Pillows Carpeted Flooring 33 AA 37 BA 37 PA Memory Foam King Bed Mattress (72" x 80") O O O Bunk Beds (30" x 72") with Bunk Ladder/Convertible Wardrobe NA NA NA NA NA NA NA NA NA NA N | Bed Comforter with Throw Pillows Carpeted Flooring Solar/Privacy S 33 AA 37 BA 37 PA 38 QBA Memory Foam King Bed Mattress (72" x 80") O O NA Bunk Beds (30" x 72") with Bunk Ladder/Convertible Wardrobe NA NA NA S Solar/Privacy S NA NA S NA S |

The 2018 RED features these Tiffin innovations:

For more information on Tiffin innovations, visit tiffinmotorhomes.com/innovations



















The Tiffin Five-Star Warranty. The best in the business, bar none.

At Tiffin Motorhomes, we build for quality first and foremost, limiting our production to just 12 coaches a day to ensure meticulous craftsmanship. It may not be the most business-savvy way to run a company but it is the best way. By investing the time and effort to do things right, we want you, as a Tiffin owner, to have the utmost confidence in your coach, as well as a peace of mind you won't find with other manufacturers. You see, not only do we stand proudly behind our product, we stand behind you as well.

***10**

YEAR Construction Warranty

The structural integrity of the welded frame of entire coach is warranted for 10 years.

* 5

YEAR DELAMINATION WARRANTY

We guarantee against all exterior fiberglass delamination or wall separation for 5 years. *

YEAR COMPREHENSIVE WARRANTY

Your coach is warranted against defects in materials and workmanship for 12 months, or 12,000 miles of use. *

YEAR COACH ROADSIDE SERVICES

Available through Safe Ride RV, the country's largest RV emergency road service, this program provides 24/7 access to responsive roadside and technical assistance. * ONGOING OWNER SUPPORT

No other motorhome company can compare with Tiffin's exceptional customer service. Email us at

service@tiffinmotorhomes.com or call: 256/356.8661.



A FAMILY BUSINESS
BUILT AROUND YOURS.

The strong relationships we've built with you, our customers, are the heart and soul of our company. Now, with social media, we can connect more than ever before. We invite you to follow us on Facebook, Twitter, Instagram, and Pinterest.

LEFT TO RIGHT: VAN TIFFIN, LEX TIFFIN, BOB TIFFIN, TRENT TIFFIN, AND TIM TIFFIN

GO TO TIFFINMOTORHOMES.COM

Visit us on the web for more information on the 2018 RED and all 2018 Tiffin Motorhomes, along with the latest product and specification updates.

FOR PARTS & SERVICE CALL 256/356.8661

- FACEBOOK.COM/TIFFINMOTORHOMES
- TWITTER.COM/TIFFINMOTORHOME
- INSTAGRAM.COM/TIFFINMOTORHOMES
- PINTEREST.COM/TIFFINMOTORHOME



Some interior furnishings not included. Unless where noted, all content ©2018 Tiffin Motorhomes, Inc. Allegro", Allegro Breeze", Allegro Red", Phaeton", Allegro Bus', Zephyr', Wayfarer', Roughing It Smoothly', Open Road', PowerGlide', and Pusher' are registered trademarks of Tiffin Motorhomes, Inc. All rights reserved.